



2004 SUN DEVIL BASEBALL













Shortstop Dustin Pedroia was a three-time All-Pac-10 selection

he Sun Devils finished the 2004 season with a 41-18 record and were fourth in the Pac-10 with a 13-11 record... ASU earned final national rankings of No. 22 (Baseball America) and No. 23 (Collegiate Baseball)... ASU cruised through its non-conference schedule going 28-7, including sweeps over nationally ranked Florida State, East Carolina and a victory over No. 1 and defending national champion Rice... 10th year head coach Pat Murphy picked up his 400th career victory as a Sun Devil with a 15-5 win over No. 2 Stanford (5/30)... he is 401-196-1 as the skipper of the Sun Devils... ASU earned the National No. 7 seed in the NCAA Tournament, earning a fifth straight berth in the NCAA Baseball Tournament Field of 64 and 28th overall appearance... the NCAA selection committee sent the Sun Devils to Cal State Fullerton (eventual National Champion) in the postseason for the third time in the last four years... the Sun Devils finished with the No. 3 projected RPI in the nation (BoydsWorld.com) and had one of the

toughest schedules in the nation... ASU finished the season with a 14-6 record against ranked opponents... ASU has now been ranked in 97 consecutive national polls dating back to the start of the 2000 season... ASU led the Pac-10 in hitting (.325) finished second in fielding percentage (.973) and was third in pitching (4.71 ERA)... junior shortstop Dustin Pedroia earned consensus All-America honors and was named one of five finalists for the prestigious Golden Spikes Award given annual to the top amateur baseball player... Pedroia is the seventh all-time finalist from ASU... he became just the fourth player in ASU history and 22nd in Pac-10 history to earn first-team All-Pac-10 honors in three straight years... Pedroia led the Sun Devils hitting .393 (96-for-244) with 24 doubles, nine home runs and 49 RBI... he also led the team with 30 multi-hit games... He ended his career with 98 multi-hit games and hit safely in 155 of 185 career games. Pedroia put together an unbelievable "Iron man" streak by starting in all 185 games of his ASU career and ranks seventh with a .384 career batting average. He fell just two hits shy of reaching 300 for his career, but still ranks fourth with 298 career hits and third with 71 doubles... he was the first of six Sun Devils drafted, taken in the second round (65th overall) by the Boston Red Sox... sophomore outfielder Travis Buck and junior pitcher Jason Urquidez also earned first-team All-Pac-10 honors... INF Josh Asanovich, LHP Erik Averill, RHP Pat Bresnehan, 1B Chris Cook, OF Colin Curtis, C Tuffy Gosewisch, OF Jeff Larish, RHP Jeff Mousser, INF Joe Persichina, INF Nick Walsh and RHP/DH Zechry Zinicola all earned honorable mention all-conference honors... sophomore outfielder Travis Buck finished in the top two in all three triple crown categories, tying for the team lead with nine home runs and led the squad with 58 RBI... he hit .373 (84-for-225) with 16 doubles and 13 stolen bases... he was named the National Player of the Week (Mar. 1) after going 10-for-12 with 13 RBI against UConn (2/27-29).. he also became the 16th player in Pac-10 history to earn back-to-back Pac-10 Player of the Week honors (Mar. 2, Mar. 8)... Buck was named to the 2004 USA Baseball National Team, becoming the sixth Sun Devil in the last four years to suit up in the Red, White and Blue... junior catcher Tuffy Gosewisch hit .342 (68-for-199) with 14 doubles and two home runs and was one of 15 catchers across the nation to be named a semifinalist for the Johnny Bench Catcher of the Year award... junior RHP Jason Urquidez led the team going 12-3 with a 3.41 ERA with 94 strikeouts in 97.2 innings... he was named an honorable mention All-American by CollegeBaseballInsider.com and was named to the Clemens Award Watch List... her earned National and Pac-10 Pitcher of the Week honors with his complete-game, three-hit victory over No. 1 and defending national champion Rice (2/22)... his 12

GAMES WI	TH AT
LEAST ONE	
Asanovich	36 of 47 games
<u>Bocchi</u>	15 of 28 games
<u>Buck</u>	47 of 59 games
Cadena	13 of 35 games
Cook	18 of 37 games
<u>Curtis</u>	38 of 57 games
<u>Dhaenens</u>	17 of 34 games
<u>Gosewisch</u>	44 of 59 games
<u>Larish</u>	45 of 57 games
<u>McKenna</u>	10 of 21 games
<u>Mesa</u>	6 of 14 games
<u>Pedroia</u>	48 of 59 games
<u>Persichina</u>	30 of 50 games
<u>Walsh</u>	31 of 51 games
<u>Zinicola</u>	21 of 29 games
GAMES WI	TH AN RBI
Asanovich	23 of 47 games
Bocchi	8 of 29 games
Buck	29 of 59 games
Cadana	10 of 26 gamas

GAMES WI	TH AN RBI
Asanovich	23 of 47 games
Bocchi	8 of 29 games
Buck	29 of 59 games
Cadena	10 of 36 games
Cook	9 of 37 games
Curtis	20 of 57 games
Dhaenens	7 of 33 games
Gosewisch	30 of 59 games
Larish	24 of 57 games
McKenna	5 of 21 games
Mesa	5 of 14 games
Pedroia	29 of 59 games
Persichina	19 of 50 games
Walsh	16 of 51 games
Zinicola	18 of 29 games

	•
EXTRA-BASE HITS	
Pedroia	34
Buck	26
Larish	24
Gosewisch	16
Asanovich	16
Curtis	15
Cook	12
Zinicola	12 11 9 7 7 4 3 3
Persichina	9
Walsh	7
Cadena	7
McKenna	4
Bocchi	3
Dhaenens	3
Mesa	1
HOME RUN	
RREAKDOWN	

BREAKDOWN	
Total Home Runs	50
Solo Home Runs	22 17
2-Run Home Runs	<u>17</u>
3-Run Home Runs	<u> </u>
Grand Slams	4
Back-to-Back	0
First Inning	8
Second Inning	7
Third Inning	7
Fourth Inning	2
Fifth Inning	4
Sixth Inning	4
Seventh Inning	9
Eighth Inning	0 8 7 7 2 4 4 9 8
Ninth Inning	1
Tenth or later	0

DEVILS	IN THE	POL	LS
	BA	SW	
PS	18	10	7
2/9	17	7 7	7 7 7 7 6 5 5
2/16	16		7
2/23 3/1 3/8	12	7 6	7
3/1	10	6	6
3/8	8	6	5
3/15	8	6	5
3/22	9	8	9
3/29 4/5	14	10	17
4/5	23	15	21 NR
4/12 4/19 4/26 5/3	NR	21	NR
4/19	NR	18	NR
4/26	NR	18	NR
5/3	20	14	NR 17
5/10	19	14	17
<u>5/17</u>	19	13	17
5/24	16	8	15
5/31	17	9	19
Final	22	20	23

WN
41-18
25-9
12-5
4-4
17-12
24-6
7-9
16-8
17-1
1-0
34-4
7-14
27-4
10-13
27-5
38-1
2-16
1-1
4
28-13
12-5
34-4
5-12
1-1
24-11
17-7
19-12
9-3
13-3
9-6
32-12
14-6
4-3
27-12
5-2
23-10
7-3
5-3
1-0
23-10
18-8





Starting pitcher Jason Urquidez led the Pac-10 with 12 wins and was named first-team all-league.

wins are the most by an ASU starter since Marc Barcelo won 13 in 1993... freshman two-way player Zechry Zinicola was named a freshman All-American by Collegiate Baseball, keeping a string alive of at least one freshman All-American for ASU in each of Pat Murphy's 10 seasons at ASU... Zinicola hit .280 (28for-100) with three home runs and 26 RBI at the plate and led the pitching staff with a 4-2 record and a 3.36 ERA on the mound... he made 25 pitching appearances, including four starts, and struck out 57 in 56.1 IP... finished third in the Pac-10 with eight saves, ranking second in the tied for first in the ASU freshman record books... freshman RHP Pat Bresnehan also had five saves to rank fourth in the ASU freshman annals... ASU's 20 saves led the Pac-10 and tied for the third most in school history (most since 22 in 1990)... 17 of the 20 saves were recorded by true freshman... ASU took four of five games from rival Arizona, including winning both non-conference games in Tempe and taking two of three in the conference series in Tucson... ASU has now won 34 of 50 games (.680) against Arizona since 1995 and has won 16 of the last 20 dating back to 2000.

PEDROIA ENDS BANNER CAREER

rizona State All-American shortstop Dustin Pedroia (Woodland, Calif.) was named a finalist for the prestigious Golden Spikes Award and became only the fourth player in ASU history to earn three consecutive First-Team All-Pac-10 awards. Pedroia finished second in the Pac-10 hitting .393 (96-for-244) with 24 doubles, 78 runs scored, nine home runs and 49 RBI. He also had a .502 on-base percentage and a .611 slugging percentage. He led ASU with 30 multi-hit games and hit safely in 48 of ASU's 59 games in 2004. He ended his career with 98 multi-hit games and hit safely in 155 of 185 career games. Pedroia put together an unbelievable "Ironman" streak by starting in all 185 games of his ASU career and ranks seventh with a .384 career batting average. He fell just two hits shy of reaching 300 for his career, but still ranks fourth with 298 career hits and third with 71 doubles.

LEADING THE PAC-10

or the fifth time in the last six seasons, Arizona State again led the Pac-10 in hitting with a .325 team batting average. The Sun

Devils also ranked third in the league with a 4.71 ERA and were second with a .973 fielding percentage. Junior All-Pac-10 shortstop Dustin Pedroia ranked second in the conference in batting (.393). fourth in slugging (.611) and led the league with 78 runs scored and 96 hits. Junior starting pitcher Jason Urquidez ranked third with a 3.41 ERA and freshman closer Zechry Zinicola was third with eight saves. A total of 14 Sun Devils, including first-team selections Dustin Pedroia. Travis Buck and Jason Urquidez, earned all-conference honors.

ASU LANDS NATIONAL NO. 7 SEED

argely due to a demanding non-conference schedule that the Sun Devils handled with a 127-5 record and a high RPI, ASU was one of eight teams to earn a national seed in the 2004 NCAA Tournament. The Devils landed the No. 7 seed, meaning should they advance through the Fullerton Regional, they would host a Super Regional against the Mississippi Regional (Ole Miss, Washington, Tulane, Western Kentucky) winner at Packard Stadium (June 11-13). ASU also earned a national seed in 2000. Texas grabbed the No. 1 national seed, followed by South Carolina, Miami (Fla.), Georgia Tech, Stanford, Rice, ASU and Arkansas. The Sun Devils have made 28 appearances in the NCAA Tournament and have advanced to the postseason in seven of their last eight seasons.

URQUIDEZ DOMINATES ON THE MOUND

unior right-handed pitcher Jason Urquidez led the Pac-10 and ranked 10th in the nation with 12 wins. In his rookie season with ASU, Urquidez went 12-3 with a 3.41 ERA. The first-team All-Pac-10 selection also ranked third in ERA (3.41), sixth in strikeouts (94) and sixth in opposing batting average (.251). The Clemens Award candidate was named the National Pitcher of the Week after he beat No. 1 Rice in a complete-game effort (Feb. 22). He was drafted in the 11th round (318 overall) by the Cincinnati

A TALE OF TWO SUNDAYS

rom one Sunday to another, the Arizona State baseball program was the buzz of the college baseball world in 2004. On Sunday, Feb. 15, the Devils saw their NCAA record 506 consecutive games scoring streak come to an end in a 6-0 shutout by the University of Oklahoma at Surprise Stadium in Surprise, Ariz. The streak spanned parts of nine seasons dating back to April 7, 1995 and blew away the old record of 349 set by Coastal Carolina. Just one week later, on Feb. 22, the Devils stunned No. 1 Rice in a 3-1 victory at Reckling Park, ending an 18-game winning streak by ace pitcher Jeff Niemann. Niemann, regarded as the top-pitching prospect in the nation, had not lost a decision dating back to the end of the 2002 season, including a 17-0 record as a sophomore. ASU pitcher Jason Urquidez was named the National Pitcher of the Week for his completegame, three-hit victory over the defending national champion Owls.

FRESHMEN SAVE THE DAY


rizona State led the Pac-10 with 20 saves during the 2004 season. The 20 saves are tied for third most in ASU history. Additionally, 17 of the 20 saves were recorded by freshman pitchers, with closer Zechry Zinicola leading the way with eight saves. Zinicola, who went 4-2 with a 3.36 ERA in 25 games, tied the Arizona State freshman record. Freshman RHP Pat Bresnehan also had five saves to rank fourth in the ASU freshman annals. Erik Averill (2), Quentin Andes (2), Josh Blake (1), Pat Cassa (1) and Brett Bordes (1) each notched a save during the '04 campaign.

BUCK LEADS TEAM USA TO GOLD

rizona State outfielder Travis Buck completed a successful summer with the USA Baseball National Team by winning a gold medal in the FISU II World University Baseball Championship. Buck (Richland, Wash.) finished second on the team hitting .412 (28-for-68) with 17 runs scored, two doubles, one triple, two home runs and 14 RBI. He led the team with 14 walks and had a .512 on-base percentage. Buck also recorded six multi-hit games and was a consistent force at the plate recording at least one hit in 19 of 23 games. During the FISU II World University Baseball Championship in Tainan City, Taiwan, Buck hit .400 (10-for-25) while leading Team USA a perfect 8-0 record. Team USA went 6-0 in pool play and defeated host Chinese Taipei (5-2) and Japan (4-2) to capture the gold medal.

BUCK LEADS TEAM IN POWER/PRODUCTION

Iravis Buck led the Sun Devils in two of the three Triple Crown categories, including home runs (9) and RBI (58) while earning first-team All-Pac-10 honors. The sophomore outfielder hit .373 (84-for-225) with 64 runs scored, 16 doubles and led the team with 13 stolen bases. He tied the ASU record with four doubles against UCONN (2/28) and became the 16th player in Pac-10 history to earn back-to-back conference player of the week honors.





2004 GAME RESULTS

,	3-11 Pac-10)		ASU_	OPP.		_	_			
Game Date	Opposing Team	Score	R-H-E	R-H-E	Inn.	Overall	Pac-10	Pitcher of Record	Attend.	Time
Feb 06, 2004 Feb 07, 2004	FLORIDA STATE FLORIDA STATE	W, 2-1 W, 10-9	2-7-0 10-12-0	1-4-2 9-11-2	9 9	1-0-0 2-0-0	0-0-0 0-0-0	Zinicola (W 1-0) Bresnehan (W 1-0)	3087 3220	2:50 3:08
Feb 07, 2004 Feb 08, 2004	FLORIDA STATE	W, 10-9 W, 12-6	12-10-1	6-9-2	9	3-0-0	0-0-0	Urquidez (W 1-0)	3386	3:29
Feb 13, 2004	vs CS Northridge	W, 12-0 W, 13-3	13-13-3	3-4-4	9	4-0-0	0-0-0	Averill (W 1-0)	892	3:20
Feb 14, 2004	vs Utah	W, 11-0	11-12-0	0-5-2	9	5-0-0	0-0-0	Urguidez (W 2-0)	813	2:40
Feb 15, 2004 [^]	vs Oklahoma	L, 0-6	0-4-1	6-9-0	9	5-1-0	0-0-0	Cassa (L 0-1)	1370	2:41
Feb 16, 2004	GONZAGA	W, 10-7	10-12-4	7-11-3	9	6-1-0	0-0-0	Bresnehan (W 2-0)	2172	3:00
Feb 20, 2004\$	vs Lamar	L, 4-5	4-9-2	5-9-0	9	6-2-0	0-0-0	Zinicola (L 1-1)	3108	2:32
Feb 21, 2004\$	vs Memphis	W, 7-0	7-9-0	0-2-1	9	7-2-0	0-0-0	Cassa (W 1-1)	3405	2:25
Feb 22, 2004\$	at Rice	W, 3-1	3-5-2	1-3-1	9	8-2-0	0-0-0	Urguidez (W 3-0)	3604	2:30
Feb 24, 2004	ARIZONA	W, 4-0	4-9-1	0-3-2	9	9-2-0	0-0-0	Bordes (W 1-0)	2748	2:49
Feb 27, 2004	CONNECTICUT	W, 18-2	18-21-0	2-3-2	9	10-2-0	0-0-0	Mousser (W 1-0)	2163	3:16
Feb 28, 2004	CONNECTICUT	W, 16-5	16-17-1	5-7-0	9	11-2-0	0-0-0	Bresnehan (W 3-0)	2385	3:14
Feb 29, 2004	CONNECTICUT	W, 18-11	18-15-1	11-16-0	9	12-2-0	0-0-0	Urquidez (W 4-0)	2400	2:54
Mar 05, 2004	EAST CAROLINA	W, 7-6	7-9-1	6-10-1	9	13-2-0	0-0-0	Andes (W 1-0)	2552	2:39
Mar 06, 2004	EAST CAROLINA	W, 6-4	6-7-1	4-6-3	9	14-2-0	0-0-0	Urquidez (W 5-0)	2567	2:54
Mar 07, 2004	EAST CAROLINA	W, 7-5	7-13-0	5-9-1	9	15-2-0	0-0-0	Andes (W 2-0)	2842	3:05
Mar 12, 2004	TULANE	L, 3-5	3-4-2	5-9-2	9	15-3-0	0-0-0	Mousser (L 1-1)	2827	2:52
Mar 13, 2004	TULANE	W, 11-3	11-13-1	3-8-3	9	16-3-0	0-0-0	Urquidez (W 6-0)	2650	3:16
Mar 14, 2004	TULANE	W, 5-1	5-11-1	1-6-1	9	17-3-0	0-0-0	Averill (W 2-0)	3005	2:55
Mar 16, 2004	OKLAHOMA STATE	W, 3-2	3-10-2	2-8-1	9	18-3-0	0-0-0	Andes (W 3-0)	3253	2:41
Mar 17, 2004	OKLAHOMA STATE	W, 16-6	16-19-1	6-12-3	9	19-3-0	0-0-0	Blake (W 1-0)	3024	3:20
Mar 19, 2004*	CALIFORNIA	L, 7-9	7-11-1	9-13-2	9	19-4-0	0-1-0	Andes (L 3-1)	2766	3:09
Mar 20, 2004*	CALIFORNIA	L, 8-20	8-13-3	20-19-0	9	19-5-0	0-2-0	Urquidez (L 6-1)	2314	3:39
Mar 21, 2004*	CALIFORNIA	W, 8-4	8-10-2	4-12-2	9	20-5-0	1-2-0	Zinicola (W 2-1)	2735	2:56
Mar 26, 2004*	WASHINGTON	L, 1-11	1-7-1	11-13-1	9	20-6-0	1-3-0	Urquidez (L 6-2)	3336	2:54
Mar 27, 2004*	WASHINGTON	W, 9-4	9-10-0	4-5-2	9	21-6-0	2-3-0	Bordes (W 2-0)	2876	2:49
Mar 28, 2004*	WASHINGTON	L, 6-8	6-10-3	8-8-2	9	21-7-0	2-4-0	Bresnehan (L 3-1)	2761	3:15
Apr 02, 2004*	USC	W, 10-3	10-17-0	3-8-1	9	22-7-0	3-4-0	Urquidez (W 7-2)	2687	3:11
Apr 03, 2004*	USC	L, 5-14	5-13-2	14-14-0	9	22-8-0	3-5-0	Averill (L 2-1)	2692	3:44
Apr 04, 2004*	USC	L, 3-10	3-8-0	10-15-1	9	22-9-0	3-6-0	Mousser (L 1-2)	2681	3:08
Apr 08, 2004	ORAL ROBERTS	L, 7-9	7-8-2	9-14-2	9	22-10-0	3-6-0	Bresnehan (L 3-2)	2231	3:25
Apr 09, 2004	ORAL ROBERTS	W, 5-1	5-11-0	1-6-1	9	23-10-0	3-6-0	Urquidez (W 8-2)	2334	2:39
Apr 10, 2004	ORAL ROBERTS	L, 5-6	5-12-2	6-11-0	9	23-11-0	3-6-0	Mousser (L 1-3)	2157	3:14
Apr 12, 2004	ARIZONA	W, 9-5	9-12-2	5-11-0	9	24-11-0	3-6-0	Cassa (W 2-1)	2308	3:59
Apr 16, 2004*	at UCLA	W, 12-4 W, 4-3	12-14-0 4-11-0	4-7-2 3-8-1	9 9	25-11-0 26-11-0	4-6-0	Mousser (W 2-3)	450 568	3:05
Apr 17, 2004*	at UCLA at UCLA	vv, 4-3 L, 10-11	10-7-0	3-0-1 11-11-3	9	26-11-0	5-6-0 5-7-0	Zinicola (W 3-1) Zinicola (L 3-2)	657	3:07 3:46
Apr 18, 2004* Apr 23, 2004*	at Washington State	L, 10-11 W, 17-5	17-17-1	5-9-4	9	27-12-0	6-7-0	Mousser (W 3-3)	703	2:55
Apr 24, 2004*	at Washington State	W, 17-3 W, 5-2	5-10-0	2-8-1	9	28-12-0	7-7-0	Zinicola (W 4-2)	882	2:55
Apr 25, 2004*	at Washington State	L, 4-8	4-13-2	8-7-0	9	28-13-0	7-8-0	Averill (L 2-2)	843	2:39
Apr 27, 2004	at Wichita State	W, 10-9	10-14-1	9-10-0	9	29-13-0	7-8-0	Averill (W 3-2)	4521	3:15
Apr 28, 2004	at Wichita State	W, 4-3	4-12-1	3-6-4	9	30-13-0	7-8-0	Mousser (W 4-3)	4370	2:43
May 03, 2004	NEW MEXICO STATE	W, 19-2	19-18-1	2-4-3	9	31-13-0	7-8-0	Urquidez (W 9-2)	2190	3:05
May 04, 2004	NEW MEXICO STATE	W, 6-2	6-7-1	2-11-1	9	32-13-0	7-8-0	Mousser (W 5-3)	2177	2:38
May 14, 2004*	OREGON STATE	W, 9-3	9-12-0	3-5-5	9	33-13-0	8-8-0	Averill (W 4-2)	2509	3:26
May 15, 2004*	OREGON STATE	W, 3-1	3-6-1	1-10-0	9	34-13-0	9-8-0	Urquidez (W 10-2)	2860	2:59
May 16, 2004*	OREGON STATE	W, 8-4	8-10-1	4-10-2	9	35-13-0	10-8-0	Bordes (W 3-0)	2354	3:04
May 18, 2004	at New Mexico	W, 22-4	22-26-0	4-12-2	9	36-13-0	10-8-0	Cassa (W 3-1)	1153	3:32
May 19, 2004	at New Mexico State	W, 12-5	12-14-0	5-11-3	9	37-13-0	10-8-0	Andes (W 4-1)	1450	2:55
May 21, 2004*	at Arizona	W, 8-3	8-12-1	3-5-3	9	38-13-0	11-8-0	Mousser (W 6-3)	1586	3:08
May 22, 2004*	at Arizona	W, 7-2	7-11-0	2-4-0	9	39-13-0	12-8-0	Urquidez (W 11-2)	1483	2:56
May 23, 2004*	at Arizona	L, 7-13	7-17-0	13-14-0	8	39-14-0	12-9-0	Bordes (L 3-1)	912	3:59
May 28, 2004*	at Stanford	L, 0-5	0-3-1	5-9-0	9	39-15-0	12-10-0	Mousser (L 6-4)	4089	2:35
May 29, 2004*	at Stanford	L, 3-10	3-6-0	10-13-0	9	39-16-0	12-11-0	Urquidez (L 11-3)	2874	2:59
							13-11-0	Andes (W 5-1)		3:46
	at Stanford	W, 15-5	15-14-0	5-8-4	9	40-16-0	13-11-0	Alluca (W J-1)	2987	
May 30, 2004*	at Stanford vs Pepperdine	W, 15-5 L, 5-15	15-14-0 5-14-4	5-8-4 15-16-0	9	40-10-0	13-11-0	Averill (L 4-3)	1457	3:17
May 30, 2004* Jun 04, 2004# Jun 05, 2004#								, ,		

^{* =} Pac-10 game ^ = Coca-Cola Classic (Surprise, Ariz.) \$ = Coca-Cola Classic (Houston, Texas) \$ = NCAA Regional (Fullerton, Calif.) () extra inning game



RECORD: 41-18 HOME: 25-9 AWAY: 16-9 Pac-10: 13-11 POSTSEASON: 1-2

BY BATTING AVG.

Player	AVG.	GP	GS	AB	R	Н	2B	3B	HR	RBI	TB	SLG%	BB	HBP	SO	GDP	OB %	SF	SH	SB	ATT	P0	Α	Ε	FLD%
2 Dustin Pedroia	.393	59	59	244	78	96	24	1	9	49	149	.611	48	7	15	9	.502	2	1	9	14	85	181	11	.960
4 Travis Buck	.373	59	59	225	64	84	16	1	9	58	129	.573	41	11	34	6	.486	3	6	13	16	118	5	1	.992
15 Josh Asanovich		49	41	150	39	55	9	2	5	41	83	.553	19	10	14	1	.454	6	2	4	6	50	78	8	.941
39 Tuffy Gosewisch	.342	59	58	199	36	68	14	1	2	49	90	.452	31	6	37	2	.439	3	8	0	2	413	42	7	.985
20 Nick Walsh	.329	51	43	149	31	49	7	0	0	23	56	.376	22	7	13	2	.431	3	7	6	12	86	76	5	.970
10 Joe Persichina		53	42	150	27	48	7	1	1	24	60	.400	20	5	17	4	.412	2	2	3	4	293	45	5	.985
32 Chris Cook		41	20	94	21	29	7	0	5	21	51	.543	9	2	36	2	.381	0	1	1	1	167	8	2	.989
11 Jeff Larish		57	57	237	46	73	17	0	7	49	111	.468	35	1	50	4	.396	2	0	3	7	93	2	0	1.000
9 Colin Curtis		57	57	190	37	57	11	0	5	36	83	.437	38	6	39	7	.428	2	0	12	14	123	0	1	.992
37 Zechry Zinicola		31	25	100	20	28	8	0	3	26	45	.450	12	1	22	4	.350	4	0	0	0	20	8	1	.966
16 Nick Cadena		36	13	77	14	20	4	0	3	12	33	.429	3	2	16	2	.301	1	0	1	1	7	0	1	.875
6 Seth Dhaenens	.250	45	27	96	27	24	3	0	0	8	27	.281	24	0	24	5	.400	0	4	3	7	29	52	5	.942
17 Ryan McKenna	.326 2	28	5	43	9	14	2	1	1	9	21	.488	4	0	9	0	.383	0	4	1	1	9	0	0	1.000
19 Joel Bocchi	.281	32	14	64	10	18	3	0	0	13	21	.328	13	9	15	2	.460	1	1	0	0	30	1	0	1.000
14 Frank Mesa	.206	14	11	34	5	7	1	0	0	4	8	.235	5	1	10	3	.325	0	0	0	1	7	14	2	.913
60 G. Schoenberger	.000	8	0	7	0	0	0	0	0	0	0	.000	0	0	2	0	.000	0	0	0	0	14	0	0	1.000
50 Travis Webb	.000	1	0	1	0	0	0	0	0	0	0	.000	0	0	1	0	.000	0	0	0	0	1	2	1	.750
51 Joe Cosentino	.000	1	0	1	0	0	0	0	0	0	0	.000	0	0	0	0	.000	0	0	0	0	0	0	0	.000
26 Pat Cassa	.000	3	0	1	0	0	0	0	0	0	0	.000	0	0	0	0	.000	0	0	0	0	5	12	3	.850
49 Brett Bordes	.000	1	0	0	1	0	0	0	0	0	0	.000	0	0	0	0	.000	0	0	0	0	3	6	0	1.000
Totals	.325 5	59	59	2062	465	670	133	7	50	422	967	.469	324	68	354	53	.428	29	36	56	86	1572	588	59	.973
Opponents	.267 5	59	59	1997	320	533	76	11	47	298	772	.387	274	52	446	55	.366	25	37	47	65	1510	657	89	.961

LOB - Team (544), Opp (494). DPs turned - Team (63), Opp (64). TPs turned - Team (1). CI - Team (1), Gosewisch 1. IBB - Team (19), Pedroia 6, Larish 4, Buck 4, Asanovich 2, Persichina 1, Bocchi 1, Gosewisch 1, Opp (3). Picked off - Curtis 2, Buck 2, Asanovich 1, Larish 1, Pedroia 1.

BY EARNED RUN AVG.

Player	ERA	W	L	APP	GS	CG	SHO	CB0	SV	IP	Н	R	ER	BB	SO	2B	3B	HR	AB	B/Avg.	WP	HBP	BK	SFA	SHA
37 Zechry Zinicola	3.36	4	2	25	4	0	0	0	8	56.1	52	24	21	20	57	8	1	3	211	.246	5	6	1	1	3
34 Jason Urquidez	3.41	12	3	19	17	1	0	1	0	97.2	90	40	37	47	94	11	3	11	358	.251	2	6	0	4	4
35 Jeff Mousser	3.94	6	4	17	17	1	0	0	0	89.0	82	46	39	42	42	14	2	5	323	.254	2	11	1	8	10
40 Pat Bresnehan	4.79	3	2	23	1	0	0	1	5	41.1	41	28	22	27	45	9	0	3	153	.268	4	4	1	1	3
45 Erik Averill	5.19	4	4	26	4	0	0	0	2	76.1	83	50	44	23	56	11	2	5	296	.280	6	8	3	6	8
26 Pat Cassa	5.48	3	1	21	5	0	0	1	1	47.2	53	34	29	25	38	5	3	8	190	.279	1	2	1	0	3
Player	ERA	W	L	APP	GS	CG	SHO	CB0	SV	IP	Н	R	ER	BB	SO	2B	3B	HR	AB	B/Avg.	WP	HBP	BK	SFA	SHA
21 Quentin Andes	4.55	5	1	21	Λ	Λ	Λ	Λ	2	31.2	20	47		4.0	0.7	0									0
Z I QUUIIIII AIIUUS	4.00	J		<u> </u>	U	U	U	U	~	31.2	32	17	16	18	27	Ь	0	3	123	.260	2	6	0	1	2
50 Travis Webb	5.68	0	Ö	9	0	0	0	1	0	51.2 6.1	32 10	17 11	16 4	18 10	7	0	0	3 0	123 30	.260 .333	2 0	6 1	0	1	0
		0	0	9	0	0	0	1	0		-	17 11 17	16 4 15		7 25	0	•	3 0 5			2 0 4	6 1 0	0 0 1	1 0 2	0
50 Travis Webb	5.68	0 0 1	0 0 0	9 17 14	0 3 0	0 0 0	0 0 0	1 1 1	0 0 1	6.1	10	::	4	10	7 25 17	0 2 2	0	3 0 5 1	30	.333	2 0 4 2	6 1 0 3	0 0 1 0	1 0 2 1	-
50 Travis Webb 47 Ty Marotz	5.68 6.14	0 0 1 3	0 0 0 1	17	0 3 0 8	0 0 0	0 0 0 0	1 1 1 1	0 0 1 1	6.1 22.0	10 24	17	4 15	10 15	7 25 17 38	0 2 2 8	0	3 0 5 1 3	30 87	.333 .276	2 0 4 2 2	1	0 0 1 0 1	1 0 2 1	0
50 Travis Webb 47 Ty Marotz 41 Josh Blake	5.68 6.14 6.95	0 0 1 3 41	0 0 0 1 18	17 14 13	0 3 0 8 59	0 0 0 0	0 0 0 0	1 1 1 1 3	0 0 1 1	6.1 22.0 22.0	10 24 27	17 20	4 15 17	10 15 16	17	0 2 2	0	1	30 87 89	.333 .276 .303 .285	2 0 4 2 2 30	1	0 0 1 0 1	1 0 2 1 1	0
50 Travis Webb 47 Ty Marotz 41 Josh Blake 49 Brett Bordes	5.68 6.14 6.95 8.55	0 0 1 3 41 18	0 0 0 1 18 41	17 14 13	0 8	0 0 0 0 0 2 1	0 0 0 0 0 3	1 1 1 1 1 3 2	0 0 1 1 20 6	6.1 22.0 22.0 33.2	10 24 27 39	17 20 33	4 15 17 32 274	10 15 16 31	17 38	0 2 2 8 76	0 0 0 0 0	1 3	30 87 89 137	.333 .276 .303 .285	2 0 4 2 2 30 45	1 0 3 5	0 1 0 1 9 15		0 2 2

PB - Team (2), Gosewisch 1, Bocchi 1, Opp (7). Pickoffs - Team (3), Urquidez 2, Zinicola 1, Opp (6). SBA/ATT - Gosewisch (41-58), Urquidez (13-21), Bresnehan (9-11), Averill (7-8), Cassa (4-7), Zinicola (5-6), Mousser (4-5), Bocchi (5-5), Bordes (2-3), Andes (1-2), Schoenberger (1-1), Blake (1-1), Marotz (1-1).

Attendance: Home Attendance (90,249, 34 dates, 2,654 avg -- 21st NCAA), Total Attendance (136,969, 59 dates, 2,321 avg.)

Different Starting Lineups: Batting -- 47, Position -- 35

Home Run Breakdown: Home Runs (50), Solo HR (22), 2-Run HR (17), 3-Run HR (7), Grand Slams (4).

Grand Slams (4): Asanovich (1), Cook (1), Larish (22), Z-Rulli HR (17), 3-Rulli HR (7), Grand Slams (4): Asanovich (1), Cook (1), Larish (22), Gosewisch (21), Asanovich (16), Curtis (15), Persichina (13), Walsh (12).

Multi-Hit Games: Pedroia (30), Buck (23), Larish (22), Gosewisch (21), Asanovich (10), Curtis (9), Walsh (6), Zinicola (6).

Extra Base Hits: Pedroia (34), Buck (26), Larish (24), Gosewisch (16), Asanovich (16), Curtis (15), Cook (12), Zinicola (11).

Long Hitting Streaks: Buck (16), Larish (13), Asanovich (12), Pedroia (11), Curtis (9), Walsh (8), McKenna (6), Dhaenens (6), Gosewisch (6), Zinicola (6).

Pitching Breakdown: Starters (24-11, 4.35 ERA, 275.1 IP, 133 ER, 218 K) Bullpen (17-7, 20 SV, 5.10 ERA, 248.2 IP, 141 ER, 228 K).





AII-Pac-10:

Dustin Pedroia (1st) Travis Buck (1st) Jason Urquidez (1st) Josh Asanovich (honorable mention) Erik Averill (honorable mention) Pat Bresnehan (honorable mention) Chris Cook (honorable mention) Colin Curtis (honorable mention) Tuffy Gosewisch (honorable mention) Jeff Larish (honorable mention) Jeff Mousser (honorable mention) Joe Persichina (honorable mention) Nick Walsh (honorable mention) Zechry Zinicola (honorable mention)

All-Pac-10 Academic:

Ryan McKenna (1st) Garrett Schoenberger (1st) Tuffy Gosewisch (2nd) Erik Averill (2nd) Seth Dhaenens (honorable mention)

Pac-10 Player/Pitcher of the Week:

Dustin Pedroia (Feb. 24) Jason Urquidez (Feb. 24) Travis Buck (Mar. 2) Travis Buck (Mar. 8)

NCBWA All-American:

Dustin Pedroia (1st) - Howser Award Semifinalist

Collegiate Baseball All-American:

Dustin Pedroia (2nd) - Defensive Player of the Year Zechry Zinicola (1st freshman)

Sports Weekly/ESPN All-American:

Dustin Pedroia (1st)

Baseball America All-American:

Dustin Pedroia (2nd) Zechry Zinicola (2nd - freshman)

ABCA All-American:

Dustin Pedroia (2nd) Travis Buck (All-Region)

CollegeBaseballInsider.com All-America:

Dustin Pedroia (2nd) Jason Urquidez (honorable mention)

Golden Spikes Award:

Dustin Pedroia (Finalist)

Johnny Bench Award:

Tuffy Gosewisch (Semi-Finalist)

Clemens Award Watch List:

Jason Urquidez

National Player of the Week:

Jason Urquidez (Feb. 24) - Collegiate Baseball Jason Urquidez (Feb. 24) - NCBWA/CBI Travis Buck (Mar. 1) - Collegiate Baseball Travis Buck (Mar. 3) - CBI (West Region)

Fullerton Regional All-Tournament Team:

Dustin Pedroia, SS Travis Buck, OF

Coca-Cola Classic All-Tournament Team:

Dustin Pedroia, SS Jason Urquidez, RHP

USA Baseball National Team:

Travis Buck, OF (Summer All-American)

Preseason All-Americans:

Dustin Pedroia (Baseball America - 3rd) Dustin Pedroia (Collegiate Baseball/NCBWA - 1st) Jeff Larish (Baseball America/Collegiate Baseball - 1st) Jeff Larish (NCBWA - 2nd)

SUN DEVIL BASEBALL AWARDS **Developmental MVP:**

Seth Dhaenens, RS-Fr., INF

Newcomer of the Year: Josh Asanovich, Jr., INF

Mr. Fireman Award:

Zechry Zinicola, Fr., RHP

Jim Henderson Courage Award:

Ryan McKenna, RS-Jr., OF

Jim Brock/Mr. Sun Devil Award:

Jeff Larish, Jr., OF

Bobby Winkles Award:

Travis Buck, So., OF

Pitcher of the Year:

Jason Urquidez, Jr., RHP

Defensive MVP: Tuffy Gosewisch, Jr., C

Offensive MVP:

Dustin Pedroia, Jr., SS

The Tillman:

Dustin Pedroia, Jr., SS

On Deck Circle MVP:

Dustin Pedroia, Jr., SS (three-time winner)

2004 Maior League Amateur Draft:

Loot major Lougao Ar	natour braiti	
Player	Team	Round
Dustin Pedroia, SS	Boston Red Sox	2nd
Josh Asanovich, INF	Tampa Bay Devil Rays	11th
Jason Urquidez, RHP	Cincinnati Reds	11th
Jeff Larish, OF	Los Angeles Dodgers	13th
Ladd Hall, RHP	Montreal Expos	27th
Jeff Mousser, RHP	Minnesota Twins	35th
Nick Walsh, UTL	New York Yankees	Free Agent

ACII in the COOA NOAA Ctetieties

ASU IN THE 2004 NUAA	Statistics	7	
Team Stats	Rank	Actual	
Batting Average	12	.325	
Earned Run Average	92	4.71	
Fielding Percentage	14	.973	
Scoring	20	7.9	
Home Runs Per Game	99	.85	
Triples Per Game	249	.12	
Doubles Per Game	24	2.25	
Slugging Percentage	45	.469	
Stolen Bases	180	.95	
Double Plays Per Game	20	1.07	
W-L Pct	22	.695	

Individual Stats Player

Batting Average	Dustin Pedroia	41	
	Travis Buck	117	
Doubles Per Game	Dustin Pedroia	26	
Toughest to Strikeout	Dustin Pedroia	23	
	Nick Walsh	100	
Runs Per Game	Dustin Pedroia	6	
	Travis Buck	56	
Walks	Dustin Pedroia	22	
	Travis Buck	73	
Pitching Wins	Jason Urquidez	10	

Zechry Zinicola

Josh Asanovich

Saves



Jeff Mousser



National Leader

Creighton (.982) Southern U. (10.1)

Southern U. (.568)

Jackson State (4.08)

South Florida (1.35)

Oral Roberts (.820)

Actual

.373

16.3

11.5

1.08

.81

.69

Rank

Rice (2.64)

NMSU (1.95) William & Mary (.65) Eastern Kentucky (2.69)

Eastern Kentucky (.375)

Zechry Zinicola



Jeff Larish







2004 PAC-10 BASEBALL STANDINGS

	CUNFERENCE		UVERALL			
	W	L	PCT	W	L	PCT
Stanford*%	16	8	.667	46	14	.767
Washington%	15	9	.625	39	20	.658
UCLA%	14	10	.583	35	29	.547
Arizona State%	13	11	.542	41	18	.695
Arizona%@#	12	12	.500	36	27	.570
Oregon State	10	14	.417	31	22	.585
USC	10	14	.417	24	32	.429
Washington State	9	15	.375	29	26	.527
California	9	15	.375	25	31	.446
* Pac-10 Champion; % NCAA Regional						
MCAA Super Regional: # College World Series						

2004 PAC-10 ACADEMIC TEAM **First Team**

· ···ot ··ou···				
Name	School	Yr.	GPA	Major
Bret Beetham	WSU	Sr.	3.78	Political Science
Scott Botterman	UCLA	So.	3.55	Business
Colin Henderson	WSU	Gr.	4.00	Sport Mang.
Greg Isaacson	WASH	Sr.	3.31	Economics
Chris Minaker	STAN	So.	3.69	Undeclared
Ryan McKenna	ASU	Sr.	3.58	Inds. Studies
Blake Read	CAL	Sr.	3.47	English
Brandon Reddinger	WSU	Sr.	3.71	Business
Mark Romanczuk	STAN	So.	3.53	Undeclared
Garrett Schoenberger	ASU	Sr.	3.51	Marketing

Second Team

Name	School	Yr.	GPA	Major
Erik Averill	ASU	So.	3.43	Marketing
Bret Butler	USC	Jr.	329	Comm.
Jeff Dragicevich	CAL	Sr.	3.28	Bus. Admin.
Matt Einspahr	CAL	Jr.	3.35	Sociology
Tuffy Gosewisch	ASU	Jr.	3.31	Marketing
Jesse Ingram	CAL	Jr.	3.31	Political Science
Matt Manship	STAN	So.	3.48	Undeclared
John Meloan	ARIZ	So.	3.45	Business
David O'Hagen	STAN	Sr.	3.13	Political Science
Danny Putnam	STAN	Jr.	3.26	Sociology



Dustin Pedroia Three-time first-team All-Pac-10 selection.

2004 ALL-PAC-10 TEAM

PLAYER OF THE YEAR: Jed Lowrie. Stanford PITCHER OF THE YEAR: Tim Lincecum, Washington FRESHMAN OF THE YEAR: Tim Lincecum, Washington COACH OF THE YEAR: Gary Adams, UCLA

Name	School	Pos.	Yr.
Johnny Ash	STAN	INF	Sr.
Travis Buck	ASU	0F	So.
Zach Clem	WASH	0F	So.
Jeff Clement (2)	USC	С	So.
Trevor Crowe	ARIZ	0F	So.
Jacoby Ellsbury	OSU	0F	So.
Brian Hall	STAN	0F	Sr.
Casey Janssen	UCLA	RHP	Sr.
lan Kennedy	USC	RHP	Fr.
Kyle Larsen	WASH	1B	Jr.
Brent Lillibridge (2)	WASH	0F	So.
Donny Lucy	STAN	С	Jr.
Ryan McCarthy	UCLA	INF	Jr.
Aaron Mathews	OSU	0F	Jr.
John Mayberry Jr.	STAN	1B	Jr.
David O'Hagan	STAN	RP	Sr.
Dustin Pedroia (3)	ASU	INF	Jr.
Jake Postlewait (2)	OSU	LHP	Sr.
Danny Putnam (2)	STAN	0F	Jr.
Mark Romanczuk (2)	STAN	LHP	So.
Jason Urquidez	ASU	RHP	Jr.

(2) - Two-time All-Conference selection. (3) - Three-time All-Conference selection

ASU HONORABLE MENTION (11)

Josh Asanovich, Erik Averill, Pat Bresnehan, Chris Cook, Colin Curtis, Tuffy Gosewisch, Jeff Larish, Jeff Mousser, Joe Persichina, Nick Walsh, Zechry Zinicola

PAC-10 BATTING LEADERS Team Batting Avg.

Arizona State	325
Stanford	324
Arizona	305
Washington State	298
Washington	298
Oregon State	293
California	
USC	290
UCLA	279

Individual Batting Avg.

Jed Lowrie, Stanford	399
Dustin Pedroia, Arizona State	393
Danny Putnam, Stanford	378
Travis Buck, Arizona State	373
Billy Hart, USC	367
David Nicholson, California	367
Josh Asanovich, Arizona State	367
Brian Hall, Stanford	356
Jay Miller, Washington State	355
Jacoby Ellsbury, Oregon State	352

^{**}Pedroia led the league with 24 doubles, 96 hits and was second with a .502 on-base percentage.**

PAC-10 PITCHING LEADERS

Team Pitching	
Stanford	
Oregon State	4.65
Arizona State	4.71
California	4.72
Washington	4.82
UCLA	4.98
Arizona	5.15
Washington State	5.43
USC	5.51

Individual Pitching Jason Urquidez, Arizona State Tim Lincecum, Washington3.53 Jake Postlewait, Oregon State......3.72 Kyle Parker, Washington3.84 Jeff Mousser, Arizona State......3.94 Trent Baysinger, Washington.....4.12 Aaron Trolia, Washington State......4.25

PAC-10 FIELDING LEADERS

Mark Romanczuk, Stanford......4.31

Team Fielding Stanford..... Arizona State..... Arizona..... California..... ..963 Oregon State..... ..960 USČ954

Pac-10 in the NCAA Tournament:

The Pac-10 sent five teams to the NCAA Tournament in both 1990 and 1997 and a record six teams in 1992. At least four teams have been sent to the tourney 12 different years, including in 2004 when Arizona, Arizona State, UCLA, Stanford and Washington represented the Pac-10. Since 1983, the Pac-10 has sent at least three teams into postseason play every year.

NCAA College World Series Appearances:

USC	21
Arizona State	18
Stanford	15
Arizona	
California	5
Washington State	4
UCLA	
Oregon State	

NCAA College World Series Titles:

USC	12
Arizona State	
Arizona	3
California	2
Stanford	2



2004 Teams and Statistics



Dustin Pedroia



Chris Duffy



Brooks Conrad



Mike Esposito



Mitch Jones



Bryce Kartler



Andrew Beinbrink



Robbie McClellan

Sun Devils in the Majors (7) Plavers MLB Team

Willie Bloomquist, UTL Barry Bonds, LF Jacob Cruz, OF Jeff Duncan, OF Paul Lo Duca, C Cody McKay, C Fernando Viña, 2B

Sun Devils in the Minors (50)

Pitchers Ryan Coffin* Chuck Crumpton Mike Esposito Drew Friedberg Jonathan Gutierrez* Jered Liebeck

Robbie McClellan Ryan Mills Gabe Molina Jeff Mousser Josh Perrault

Franco Pezely* Dennis Sarfate* Rvan Schrover³ Mark Sonko Ben Thurmond Andy Torres'

Beau Vaughan

Jason Verdugo

Players Rod Allen^{*} Josh Asanovich Andrew Beinbrink

Cesar Castillo

Mike Collins

Brooks_Conrad Jacob Cruz Dustin Delucchi* Chris Duffy

Andre Ethier Sergio Garcia

Steve Garrabrants

Scott Goodman Mike Guerrero Mitch Jones Bryce Kartler Mike Kelly Ian Kinsler*

Cody McKay Dan Meier Casey Myers

Dustin Pedroia

Jeff Phelps Trent Pratt* Scott Samuels Doug Schutt Jay Sitzman Mel Stocker

Seattle Mariners San Francisco Giants Cincinnati Reds New York Mets Dodgers/ Marlins St. Louis Cardinals Detroit Tigers

Team (Class)
South Bend (A)
Harrisburg (AA)
Tulsa (AA)
Kane County (A) San Angelo (Ind.) Yakima (R) South Bend (A)

Lancaster (A)
Burlington (A)
Rochester (AAA) Culican (AAA) Elizabethton (A) Yakima (A) Tucson (AAA) Jackson (Ind.)

Huntsville (AA) Lowell (A) Charleston (A) Hagerstown (A) New Hampshire (AA) Dunedin (A) Portland (AA)

Augusta (A) St. Paul (Ind.)

5-5

Team (Class)
Staten (Sland (A)
Hudson Valley (A)
Oklahoma (AAA)
Frisco (AA)
Bristol (A)
Kannapolis (A)
Norfolk (AAA)
Tacoma (AAA)
Round Rock (AA)
Louisville (AAA)
San Antonio (AA)
Altoona (AA)
Norfolk (AAA)
Binghamton (AA)

Norrolk (AAA)
Binghamton (AA)
Modesto (A)
Las Vegas (AAA)
Jacksonville (AA)
Lancaster (A)
El Paso (AA)
Tucson (AAA)
New Jersey (Ind.) New Jersey (Ind.) Coastal Bend (Ind.)

Trenton (AA)
Battle Creek
Columbus (AAA)
Clinton (A)
Frisco (AA)

Memphis (AAA) Amarillo (Ind.) Modesto (A) Midland (AA) Augusta (A)
Sarasota (A)
Reading (AA)
Clearwater (A)
Gary (Ind.)
Rockford (Ind.)
Sarasota (A)

Sarasota (A) Wichita (AA) Wilmington (A)
Battle Creek (A)
Sarasota (A) Nick Walsh Battle Creek (A) Jeremy West Sarasota (A) *indicates did not finish college career at Arizona State.

AVG245 .362 .224 .067 .286 .230 .226	AB 188 373 147 15 535 74 115	R 27 129 22 2 68 7 21	H 46 135 33 1 153 17 26	2B 10 27 8 0 29 2 5	3B 0 3 0 0 2 0	HR 2 45 3 0 13 0 0	RBI 18 101 28 1 80 6 7
W_I	EDA	c	ev.	ID	u	DD	en

SO 62 17 **BB** 28 **G** 69.0 63 12 3 00 3-0 0.90 20.0 0 35 3.33 24 138 90 10-6 0 143.1 8.44 8 22 52 63 24.2 59.2 12 19 15 5 23 13 18 11 5.84 25 64 39 10 65 25 23 25 7 0 4-2 4.53 11 5-2 1-0 2-5 1-0 53.0 7.0 64.0 20.2 31.1 23.1 3.23 12 0 4 60 11.57 5 19 15 4.50 6.10 3.73 16 27 22 28 18 Ó 4.63 0-0 1.80 0 5.0 2-4 0-0 79 37 4.21 14 66.1 22 3.1 129.0 48.2 51.0 92.0 16.20 5 0 0 0 9 1 128 46 64 87 20 7-12 4-2 4.05 4.44 28 78 23 18 28 113 57 30 73 14 6.00 40 2.54 19 2-0 9-3 20.2 78.2 3.05 9 18 8 2.52 42 0 64 16 71 0-0 12.27 73 77

3.2 71.9 0 5 27 14 0 58 3.30 17 24 4.05 109.0 105 AB **2B 3B** HR

10215205437211921184233394562515362145967221

412377391591384021649340208 242011 030010

29 22 68

20 7 28